PAGE 1 OF 7



Spellman's SPX Series are perfectly suited for today's demanding NDT inspection requirements. SPX units are rugged, yet easy to transport and economical to maintain. They can be line or portable generator powered automatically adapting to standard input voltages to permit all day inspection under extreme conditions virtually anywhere.

The end grounded X-Ray tubes have a focal spot size of 1.5mm sq. and the exposed anode allows for easy and flexible positioning of the tube head assembly. Tube ports use a low-absorption beryllium window that allows the radiographer to utilize the full spectrum of X-Ray energy. The high radiation output of the SPX systems allow for lower kV per exposure, shorter exposure times and increased film contrast for superior radiographic imaging.



The SPX microprocessor-driven control unit provides automatic warm-up and comprehensive self-diagnostic circuitry. Memory to store and recall exposure techniques is standard and the last set of exposure parameters is retained before powering down. The SPX is adjustable in 1kV and 0.1mA increments. Exposure duration can be set from 1 second to 99 min 59 seconds in 1 second increments. There are three models to choose from: 160kV, 200kV and 300kV.

- Constant Potential Output
- Excellent Stability and Regulation
- Power Factor Corrected AC Input Circuitry
- Digital Interface, Ethernet and RS-232
- End Grounded Exposed Anode
- Portable, Repeatable, Accurate
- 100% Duty Cycle
- Unparalleled Resolution Imaging
- Liquid or Air Cooled Models
- Penetration of up to 76mm of Fe (300kV unit)

#### **TYPICAL APPLICATIONS**

- Aerospace
- Manufacturing
- Defense
- Aviation
- Energy
- Security Systems
- NDT Applications

#### SPECIFICATIONS

#### **Input Line Requirements:**

Automatically adapts to input line voltage 100-130Vac, 50/60Hz, 20 Amperes maximum 200-250Vac, 50/60Hz, 10 Amperes maximum May also be portable-generator powered

#### X-Ray Output:

SPX160:10 to 160kV, 0.5mA to 5.0mA (800 watts max.)SPX200:10 to 200kV, 0.5mA to 10.0mA (900 watts max.)SPX300:10 to 300kV, 0.5mA to 10.0mA (900 watts max.)Constant potential, end-grounded anode,<br/>air or liquid cooled versions available

#### X-Ray Tube Window:

SPX160:	Beryllium 0.8mm (directional)
	Nickel 0.6mm (panoramic)
SPX200:	Beryllium 1.0mm
SPX300:	Beryllium 1.0mm

#### **Radiation Coverage:**

SPX160:40° directional or 360° panoramic tube availableSPX200:40° directional or 360° panoramic tube availableSPX300:40° x 60°

#### **Radiation Output:**

SPX160:	14R/min at 50cm filtered with 0.5 inches (12.7mm) aluminum at 160kV, 5mA
SPX200:	21R/min at 50cm filtered with 0.5 inches (12.7mm) aluminum at 200kV, 4.5mA

SPX300: 30R/min at 50cm filtered with 0.5 inches (12.7mm) aluminum at 300kV, 3mA

#### **Radiation Leakage:**

Less than 2.0 Roentgens per hour at 1 meter from the X-Ray tube target.



Corporate Headquarters Hauppauge, New York USA +1-631-630-3000 FAX: +1-631-435-1620 e-mail: sales@spellmanhv.com

 WWW.Spellmanhv.com
 128121-001
 REV. F

 Spellman High Voltage is an ISO 9001 and ISO 14001 registered company

 Copyright © 2017 Spellman High Voltage Electronics Corp.

PAGE 2 OF 7

### **Effective Focal Spot:**

SPX160:

Standard:

0.7mm x 1.0mm (0.03in x 0.04in) EN12543 0.5mm x 0.5mm (0.02in x 0.02in) nominal IEC60336

Panoramic: This tube has a flat target (0 degree) and therefore it is without dimension along the tube axis (other than panoramic tubes with conical targets). The true focal spot on the target can only be estimated by taking two focal spot film exposures in the main beam 90 degrees apart from each other. Due to this no focal spot is inferred.

#### SPX200:

Standard:	3mm x 3mm (0.12in x 0.12in) EN12543
Panoramic:	0.4mm x 4mm (0.016in x 0.16in) EN12543

PORTABLE X-RAY

#### SPX300:

3mm x 3mm (0.12in x 0.12in) EN12543

#### Ambient Temp:

100% duty cycle @ 120°F (49°C)

#### Duty Cycle:

100% - liquid or air cooled

Standard:

#### Operating Temp:

32°F to 120°F (0°C to 49°C)

#### Storage Temp:

-30°F to 160°F (-35°C to 71°C)

#### Anode Cooling:

Liquid coolant solution closed loop between X-Ray tube anode and cooling unit, or fan forced air cooling.

#### Liquid Cooling Unit Dimensions:

Please reference dimension drawings

#### Liquid Cooling Unit Weight:

54lbs. (15.4kg) approx.

#### Tube Head Dimensions:

Please reference dimension drawings

#### **Tube Head Weight:** SPX160:

.160:				
Liquid Cooled:	29lbs. (13.15kg)			
Air Cooled:	33lbs. (14.97kg)			
Panoramic:	29lbs. (13.15kg)			

SPX200:

Liquid Cooled:	37lbs. (16.78kg)
Air Cooled:	41lbs. (18.60kg)
Panoramic:	37lbs. (16.78kg)

#### SPX300:

Liquid Cooled: 98lbs. (44.5kg) Air Cooled: 105lbs. (47.61kg)

#### X-Ray Control Unit:

Digital microcomputer based with local control, RS-232 and Ethernet

#### X-Ray Control Unit Dimensions:

Please reference dimension drawings

#### X-Ray Control Unit Weight:

26lbs. (11.8kg) approx.

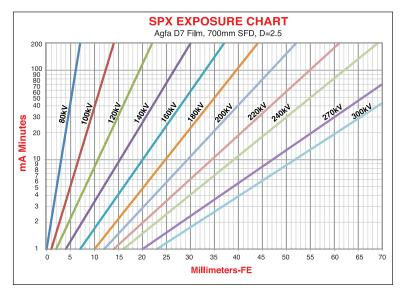


#### Safety Devices:

- Tubehead Pressure Relief Valve
- Tubehead Thermal Cut-Out
- Tubehead Pressure Gauge
- Tubehead Low Pressure Cut-Out @ 25psi (1.72 Bar)
- Coolant Flow Sensor (liquid cooled only)
- Control Unit Safety Keyswitch
- Microcomputer-based Self Diagnostics
- Continuous Exposure Parameter Display

#### **Standard Accessories:**

- Operation manual
- Tubehead carrying case
- Tubehead Cable- 100' with strain relief
- Extra key (1) for Control Unit Safety Lock
- Power cable 25' with strain relief
- Coolant hose twin, 50' with self-sealing terminations (liquid cooled only)
- Cooler power cable



This chart is for reference only (actual settings may vary due to SFD, material, and film type)

#### Corporate Headquarters Hauppauge, New York USA +1-631-630-3000 FAX: +1-631-435-1620 e-mail: sales@spellmanhv.com

www.spellmanhv.com

128121-001 REV. F

Spellman High Voltage is an ISO 9001 and ISO 14001 registered company Copyright © 2017 Spellman High Voltage Electronics Corp.

PAGE 3 OF 7

#### **SPX160 MODEL SELECTION TABLE**

**SPX** PORTABLE X-RAY NDT SYSTEMS

MODEL NUMBER		R DESCRIPTION
	SPX160ACDBG	Air Cooled, 40° Directional Beam, Glass insert
		Liquid Cooled, 40° Directional Beam, Glass insert
		Liquid Cooled, PANoramic Beam, Glass insert

#### SPX200 MODEL SELECTION TABLE

MODEL NUME	BER DESCRIPTION
SPX200ACDBC	Air Cooled, 40° Directional Beam, metal Ceramic insert
SPX200LCDBG	Liquid Cooled, 40° Directional Beam, Glass insert
SPX200ACDBG	Air Cooled, 40° Directional Beam, Glass insert
SPX200LCPANC	Liquid Cooled, PANoramic beam, metal Ceramic insert
SPX200LCDBC	Liquid Cooled, 40° Directional Beam, metal Ceramic insert

### SPX300 MODEL SELECTION TABLE

MODEL NUMBER		R DESCRIPTION
	SPX300LCDBC	Liquid Cooled, 40° Directional Beam, metal Ceramic insert
	SPX300ACDBC	Air Cooled, 40° Directional Beam, metal Ceramic insert

#### **SPX OPTIONS**

DESCRIPTION
SPX160/200 tubehead stand
SPX300 tubehead stand
Laser pointer for liquid cooled tube
SPX160 Laser pointer for air cooled tube
SPX200 Laser pointer for air cooled tube
SPX200/300 Laser pointer for liquid cooled tube
SPX300 Laser pointer for liquid cooled tube

#### SPX MAIN AC INPUT Controller Side; Male, 3 pins MS type

PIN	SIGNAL	
А	LINE 1 120/220Vac	
В	LINE 2 Neutral 120/220Vac	
С	Ground	

### SPX INTERLOCK CONNECTOR

Controller Side; Female, 8 pins MS type Tube Side; Male, 8 pins MS type

DIN	SIGNAL	
	JANAE	
A	External Interlock	
В	External Interlock	
С	X-Ray ON External Light	
D	External Lights Common	
E	Pre-Warning External Light	
F	External Light Confirm Input	
G	24Vdc Outut, 1A max.	
Н	24Vdc Return (com.)	
	C D E F	

### SPX FAN CONNECTOR (A/C ONLY)

Controller Side; Female, 8 pins MS type Tube Side; Male, 4 pins MS type

	2 I	
PIN (Control)	PIN (Tube Head)	SIGNAL
D	А	Fan 120Vac Line1
С	В	Fan 220Vac Tap
G	С	Fan 120Vac Line2/Neutral
В	D	Ground
E		N/C
F		N/C
A		Flow Interlock
Н		Flow Interlock

# SPX COOLER CONNECTOR (W/C ONLY)

Controller Side; Female, 8 pins MS type Tube Side; Male, 8 pins MS type

	PIN	SIGNAL
1	А	Flow Interlock
ł	B	Ground
t	С	120/220Vac Line1 for Motor
Ī	D	120/220Vac Line2/Neutral for Motor
	E	120Vac Motor Tap
	F	120/220Vac Motor Tap
	G	220Vac Motor Tap
	Н	Flow Interlock

#### **SPX160 TUBE HEAD CONNECTOR**

Controller Side; Female, 10 pins MS type Tube Side; Male, 10 pins MS type

 be clac, male, to pile the type				
PIN	SIGNAL			
A	Interlock Temperature/Pressure			
В	Ground			
С	Ground			
D	HV Transformer			
E	mA Feedback			
F	Filament Transformer			
G	kV Feedback			
Н	kV Feedback Return (GND)			
I	Filament Transformer			
J	HV Transformer			

## SPX200/300 TUBE HEAD CONNECTOR

Controller Side; Female, 14 pins MS type

Tube Side; Male, 14 pins MS type

PIN	SIGNAL
A	Interlock Temperature/Pressure SPX200, N/C SPX300
В	Ground
С	Ground
D	HV Transformer
E	mA Feedback
F	Filament Transformer
G	kV Feedback
Н	kV Feedback Return (GND)
	Filament Transformer
J	HV Transformer
K	N/C
L	Interlock Temperature/Pressure SPX300, N/C SPX200
М	N/C
N	N/C



Corporate Headquarters Hauppauge, New York USA +1-631-630-3000 FAX: +1-631-435-1620 e-mail: sales@spellmanhv.com

### www.spellmanhv.com

128121-001 REV. F

Spellman High Voltage is an ISO 9001 and ISO 14001 registered company Copyright © 2017 Spellman High Voltage Electronics Corp.

# SPX PORTABLE X-RAY NDT SYSTEMS

### **OPTIONAL ACCESSORIES**

### **GUI Control Software for the SPX**

GUI is specifically designed for controlling SPX series systems. As an alternative to the front panel control, the GUI will allow the user to control all necessary functions of the system from a userfriendly windows based menu. Additionally the GUI can be used as a diagnostic tool when the system is controlled via the front panel.

- Automatic warm-up of the X-Ray tube
- Timed or Continuous Exposure modes
- Fault and status monitor





### Laser Pointer

Spellman's exclusive Laser Pointer allows pinpoint image area targeting. The Laser Pointer projects a highly visible reference laser beam from the tubehead to surfaces up to 75 feet away, showing precisely where the central X-Ray beam will be located, providing unmatched accuracy for greater efficiency and reduced set-up times.



### **Tubehead Stand**

An optional X-Ray Tubehead Stand allows for quick set up and provides rigid support for optimal image quality with three-axis positioning of the tube head assembly. The stand incorporates telescoping legs, a hand wheel-driven variable height adjustment and lockable hand wheel controlling the tubehead tilt and horizontal rotation. The tubehead cradle is cushioned for secure mounting and vibration damping. A bubble-type indicator is included for quick and easy leveling of the tubehead. Black anodized aluminum construction. 35lbs. (16kg) approx.

### Air Cooled Tube Head Assembly

The air cooled tube head assembly uses a heat sink and high volume fan to dissipate heat from the anode and typically is used in applications that do not have limited access and are not in a volatile fuel vapor atmosphere. The air cooled tube head assembly does not require the cooler unit and the associated mixing and maintenance of liquid coolant. This unit requires less user maintenance and could be considered more environmentally friendly.

### Panoramic Tube Head Assembly

The panoramic tube head assembly comes in a liquid cooled version only and produces radiation in a 360 degree cone making it ideal for aircraft FOD inspection, inspection of tanks or pipes or any application that requires circumferential radiographic inspection.





REV. F



Corporate Headquarters Hauppauge, New York USA +1-631-630-3000 FAX: +1-631-435-1620 e-mail: sales@spellmanhv.com

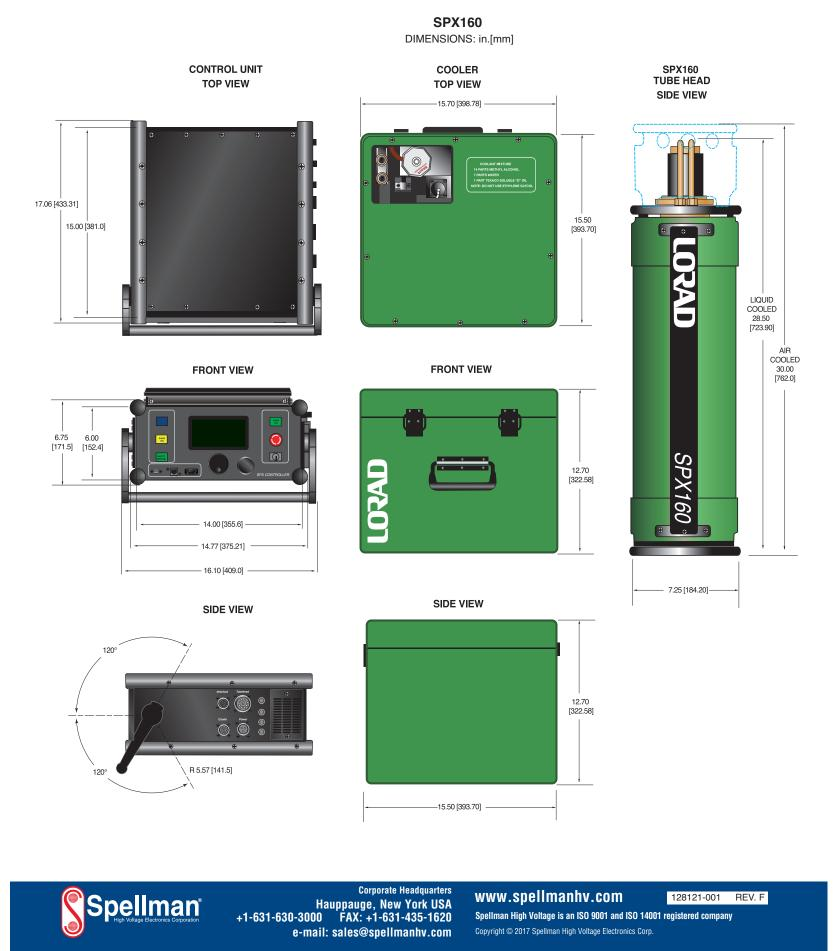
 WWW.Spellmanhv.com
 128121-001

 Spellman High Voltage is an ISO 9001 and ISO 14001 registered company

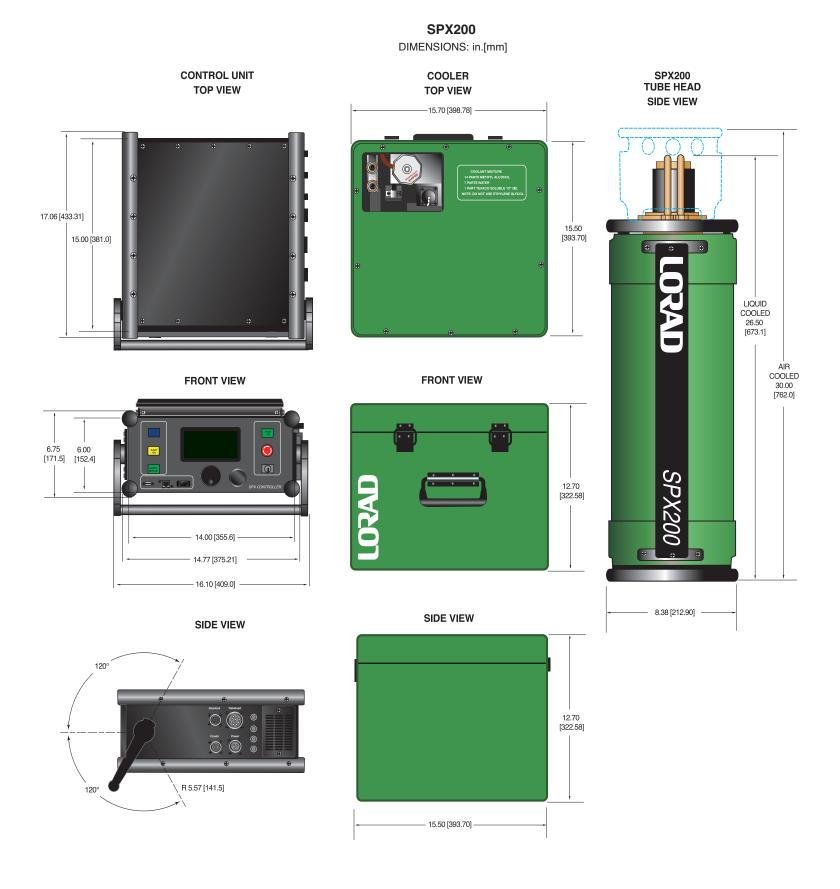
 Copyright © 2017 Spellman High Voltage Electronics Corp.

**SPX** PORTABLE X-RAY NDT SYSTEMS

PAGE 5 OF 7



PAGE 6 OF 7





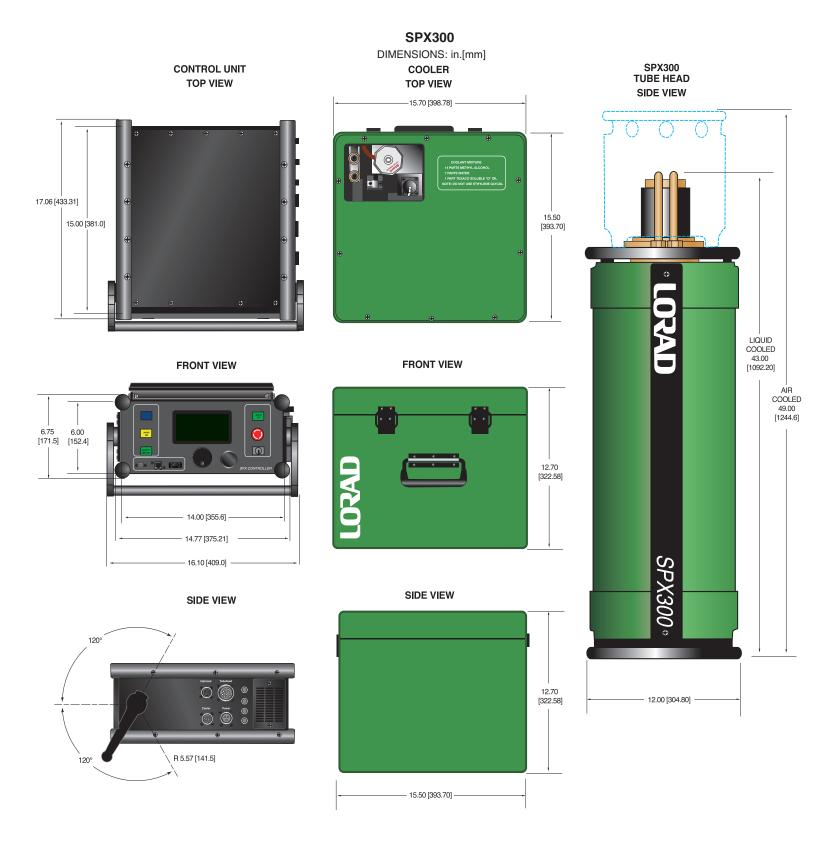
**SPX** PORTABLE X-RAY NDT SYSTEMS

**Corporate Headquarters** Hauppauge, New York USA +1-631-630-3000 FAX: +1-631-435-1620 e-mail: sales@spellmanhv.com

www.spellmanhv.com Spellman High Voltage is an ISO 9001 and ISO 14001 registered company  $\label{eq:copyright} Copyright @ 2017 \ Spellman \ High \ Voltage \ Electronics \ Corp.$ 

#### 128121-001 REV. F

PAGE 7 OF 7





SPX PORTABLE X-RAY NDT SYSTEMS

**Corporate Headquarters** Hauppauge, New York USA +1-631-630-3000 FAX: +1-631-435-1620 e-mail: sales@spellmanhv.com

www.spellmanhv.com Spellman High Voltage is an ISO 9001 and ISO 14001 registered company

Copyright © 2017 Spellman High Voltage Electronics Corp.

128121-001 REV. F