NV 1.5W & 2.5W PCB MOUNT DC-DC CONVERTERS



Spellman's MM Series of high voltage power supplies are low cost, general purpose, dc to dc converters with output voltages up to 15kV.

They are designed for direct PCB mounting. High reliability is incorporated into these compact and lightweight modular blocks intended for customer designed products at power levels up to 2.5W. The modules are fully encapsulated in an ABS box and may be wave soldered.

The MM Series can be used with an external resistor feedback loop to provide regulated outputs. See the following pages for application diagrams illustrating a range of voltage regulated circuits using the MM high voltage power supplies.

TYPICAL APPLICATIONS

Photomultiplier Tubes Solid State Detectors Flow Sensors Analytical Instruments Spectral Source Lamps Ink Jet Printers Gas Chromatography

OPTIONS

1.5W & 2.5W Modules

- I Input to Output Isolation
- S Screened Box
- **C** Continuous Short Circuit protection
- 1.5W Reversible Module
 - S Screened Box
 - **C** Continuous Short Circuit protection

Customer Special Versions

- Other input and output voltage modules can be supplied.
- Mechanical dimensions to meet customer requirements are always considered where standard modules are not suitable.
- Please call us to discuss your custom design requirements.

- OUTPUTS UP TO 15KV AT 1.5W OR 2.5W
- COMPACT SIZE
- LOW COST
- ARC AND SHORT-CIRCUIT PROTECTION
- POSITIVE OR NEGATIVE OUTPUTS
- OUTPUT VOLTAGE PROPORTIONAL TO INPUT VOLTAGE
- REVERSIBLE POLARITY MODULES AVAILABLE
- ARC FLASHOVER PROTECTION
- PCB MOUNTING
- OEM CUSTOMIZATION AVAILABLE

SPECIFICATIONS

Input Voltage:

9Vdc, 12Vdc, or 24Vdc. Other input voltages (6Vdc to 28Vdc) available upon special order.

Input Current:

Typically less than 1A at full output.

Output Voltage:

Maximum voltages between 300V and 15kV are available (see tables). Output voltage is proportional to the input voltage over the range 10% to 100%. Optionally, multiple outputs can also be supplied.

Output Power:

1.5W continuous; 3W peak 2.5W continuous; 5W peak

Output Ripple:

Less than 0.2% p-p

Load Regulation:

10% maximum.

Module Efficiency:

55% to 70%

Operating Frequency:

100kHz to 400kHz dependent on module type.

Dimensions:

Case Size A and E: 0.79" H x 1.57" W x 1.57" D (20mm x 40mm x 40mm).

Case Size B and F:

1.18" H x 1.97" W x 1.97" D (30mm x 50mm x 50mm). Case Size C:

1.38" H x 1.97" W x 2.99" D (35mm x 50mm x 76mm). Case Size D and G:

1.65" H x 2.99" W x 3.98" D (42mm x 76mm x 101mm).

Regulatory Approvals:

Compliant to 2004/108/EC, the EMC Directive and 2006/95/EC, the Low Voltage Directive.



Corporate Headquarters Hauppauge, New York USA +1-631-630-3000 FAX: +1-631-435-1620 e-mail: sales@spellmanhv.com

www.spellmanhv.com

128019-001 REV. F

Spellman High Voltage is an ISO 9001:2008 and ISO 14001:2004 registered company Copyright © 2004 Spellman High Voltage Electronics Corp.

PAGE 1 OF 3

1.5W & 2.5W PCB MOUNT DC-DC CONVERTERS

PAGE 2 OF 3

MM 1.5W SELECTION TABLE

Model Number	Output V Vdc Max	Full Load I mA Average	Ripple(max) Vp-p	Case Size
MM0.3*1.5W	300	5.0	0.6	А
MM0.5*1.5W	500	3.0	1.0	A
MM1*1.5W	1,000	1.5	2.0	А
MM1.5*1.5W	1,500	1.0	3.0	A
MM2*1.5W	2,000	0.75	4.0	A
MM3*1.5W	3,000	0.5	6.0	А
MM5*1.5W	5,000	0.3	10.0	В
MM10*1.5W	10,000	0.15	20.0	С

*Specify "P" for positive polarity or "N" for negative polarity

MM 2.5W SELECTION TABLE

Model Number	Output V Vdc Max	Full Load I mA Average	Ripple(max) Vp-p	Case Size
MM0.5*2.5W	500	5.0	1.0	В
MM1*2.5W	1,000	2.5	2.0	В
MM2*2.5W	2,000	1.25	4.0	В
MM3*2.5W	3,000	0.83	6.0	В
MM5*2.5W	5,000	0.5	10.0	С
MM10*2.5W	10,000	0.25	20.0	D

*Specify "P" for positive polarity or "N" for negative polarity

MM 1.5W REVERSIBLE SELECTION TABLE

Model Number	Output V Vdc Max	Full Load I mA Average	Ripple(max) Vp-p	Case Size
MM0.5PN	500	3.0	1.0	E
MM1PN	1,000	1.5	2.0	E
MM1.5PN	1,500	1.0	3.0	E
MM2PN	2,000	0.75	4.0	F
MM3PN	3,000	0.5	6.0	F
MM5PN	5,000	0.3	10.0	F
MM10PN	10,000	0.1	20.0	G

Note: Polarity is achieved by grounding the opposite output pin.

Shown here are some dc drive circuit ideas to regulate the high voltage output. It is always a good idea to incorporate current limiting as shown to allow for the occurrence of a continuous high voltage short circuit. This is sensed by R1 in the sample circuits.

NOTES

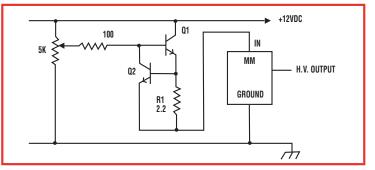
- The 1.5W MM module at full power draws a maximum of 250mA at 12V input (typically 180mA).
- The 2.5W MM module at full power draws a maximum of 380mA at 12V input (typically) 340mA).
- Output voltage is approximately proportional to the dc input voltage-allow for 1 to 2 volt drop across Q1.
- Transistor Q1 may need a heat sink
- The circuit shown in Circuit 3 is for positive output. Negative can be achieved with minimal changes in the circuit configuration.
- Please note that these circuits are suggestions only



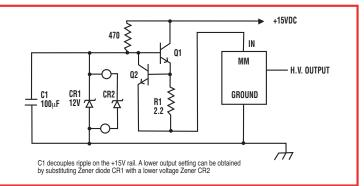
Corporate Headquarters Hauppauge, New York USA +1-631-630-3000 FAX: +1-631-435-1620 e-mail: sales@spellmanhv.com

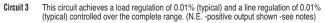
APPLICATION NOTES

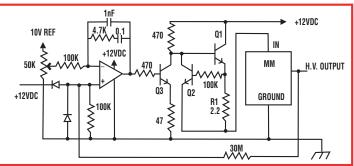
This circuit allows control of the output voltage over its complete range and relies on a Circuit 1 well regulated 12VDC Supply.

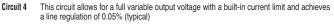


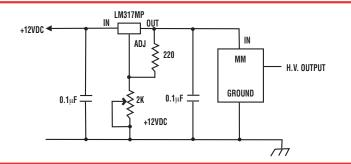
Circuit 2 This circuit is designed for fixed output voltages below the normal output voltage and has a line regulation of 5%/V (typical) change depending on the zener.











www.spellmanhv.com

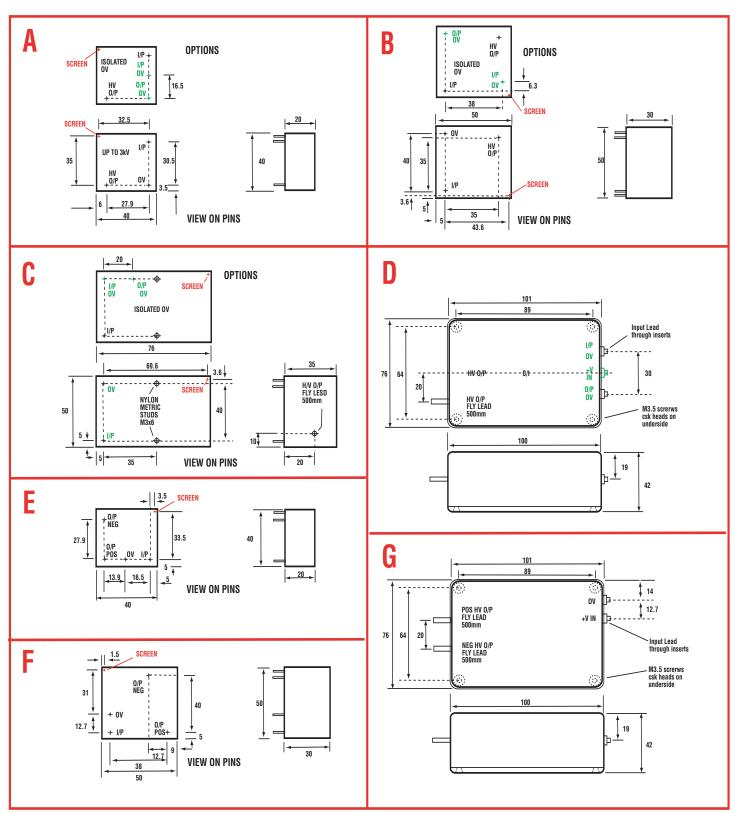
128019-001 REV. F

Spellman High Voltage is an ISO 9001:2008 and ISO 14001:2004 registered company Copyright © 2004 Spellman High Voltage Electronics Corp

1.5W & 2.5W PCB MOUNT DC-DC CONVERTERS

SPELLMAN HIGH VOLTAGE ELECTRONICS CORPORATION

PAGE 3 OF 3



Standard configurations of housings for the MM Series modules. Refer to case size reference in specifications on page 1. Available options are shown in color; RED= Screen GREEN= Isolated I/P to O/P

Recommended hole size for pins- 1mm (case size A, B, E, F) 1.4mm (case size C.)



Corporate Headquarters Hauppauge, New York USA +1-631-630-3000 FAX: +1-631-435-1620 e-mail: sales@spellmanhv.com CE

www.spellmanhv.com

128019-001 REV. F

Spellman High Voltage is an ISO 9001:2008 and ISO 14001:2004 registered company Copyright © 2004 Spellman High Voltage Electronics Corp.