PAGE 1 OF 2



Spellman's Bertan brand of 605C modular high voltage power supplies offer well regulated, fixed polarity outputs up to 20kV, which operate off a +28Vdc input (+24Vdc optional). These fully enclosed modules are designed for bench top or OEM applications like spectrometers, detectors, imaging and electron beam usage.

The output voltage can be controlled by either a local internal potentiometer or by a customer provided ground referenced signal for remote operation. Additionally ground referenced output voltage and current monitor signals are provided. A high voltage enable signal input allows remote control of the supply.

### **TYPICAL APPLICATIONS**

Spectrometers Detectors

#### **SPECIFICATIONS**

# Input Voltage:

+28Vdc, ±10%, @ 0.75 amp

+24Vdc, ±10%, @ 1 amp (24V Option)

### **Output Polarity:**

Positive or negative, specify at time of order

#### **Output Voltage:**

See "model ratings" table

# **Output Current:**

See "model ratings" table

#### **Voltage Regulation:**

Line: ±0.001% of rated output voltage over specified

input voltage range

Load:±0.002% of rated output voltage for a full

load change

### Ripple:

See "model ratings" table

- 1-20KV @ 6-9 WATTS
- DC INPUT MODULAR POWER SUPPLY
- EXCELLENT REGULATION
- VERY LOW RIPPLE
- ARC/SHORT CIRCUIT PROTECTED

www.spellmanhv.com/manuals/600

#### Stability:

≤0.01% per hour, after a 1/2 hour warm up

#### Accuracy:

Local control ±0.2%

Remote Programming  $\pm$ (0.1% of setting + 0.1% of maximum) Voltage Monitor  $\pm$ (0.1% of reading + 0.1% of maximum) Current Monitor  $\pm$ (2% of reading + 1% of maximum)

#### **Temperature Coefficient:**

≤50ppm/°C

### **Arc/Short Circuit:**

All units are fully arc and short circuit protected and will limit continuous short circuit output current to less than 110% of maximum rated output current.

## **Operating Temperature:**

0°C to +50°C

### **Storage Temperature:**

-40°C to +85°C

#### **Humidity:**

20% to 85% RH, non-condensing

# **Interface Connector:**

9 pin Molex connector, mating connector and pins provided

### **Output Connector:**

59" (1.5 meter) detachable HV cable is provided

### Cooling:

Convection cooled

#### **Dimensions:**

5.0 H X 2.75 W X 4.75 D (128mm x 70mm x 121mm)

#### Weight:

≤3.2 pounds (1.45kg)

### **Regulatory Approvals:**

Compliant to 2004/108/EC, the EMC Directive and 2006/95/EC, the Low Voltage Directive.





### **MODEL RATINGS TABLE**

Model	Output Voltage	Output Current	Ripple (Vpp)
605C-10P,N	0 to 1kV	0 to 9mA	15mV
605C-15P,N	0 to 1.5kV	0 to 6mA	15mV
605C-30P,N	0 to 3kV	0 to 3mA	30mV
605C-50P,N	0 to 5kV	0 to 1.5mA	50mV
605C-100P,N	0 to 10kV	0 to 0.75mA	200mV
605C-150P,N	0 to 15kV	0 to 0.4mA	450mV
605C-200P,N	0 to 20kV	0 to 0.25mA	750mV


Specify "P" for positive polarity or "N" for negative polarity

# **INTERFACE CONNECTOR-P2**

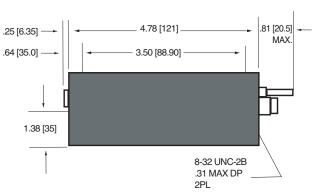
PIN	SIGNAL	SIGNAL PARAMETERS
1	Power Ground	Power Ground
2	Power Input	+28Vdc Power Input (+24Vdc optional)
3	Signal Ground	Signal Ground
4	Voltage Program	0 to 5Vdc = 0 to 100% rated output, 1MΩ Zin
5	+5.0Vdc Reference	+5.0Vdc, 10mA maximum
6	kV Monitor	0 to 5Vdc = 0 to 100% rated output, 10KΩ Zout
7	mA Monitor	0 to 5Vdc = 0 to 100% rated output, 10KΩ Zout
8	Trip Input	Connect to ground to trip unit off
9	Local Voltage Program	Internal program potentiometer wiper, 0 to 5Vdc



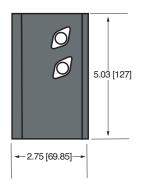
### **TOP VIEW**



#### **BOTTOM VIEW**



### **FRONT VIEW**



# **REAR VIEW**



( (

